



# Sammlungsdaten am ZFMK

Data Exchange and Facilitation of Work Processes through Diversity Collection

Peter Grobe
Zoological Research Museum Alexander Koenig











## Components

Management and Storage of Collection Data

- Collection/Occurence/Field data: DiversityWorkbench
- Media: easyDB
- Sequences: Geneious

#### Publication/Sharing:

- Collection Portal: collections.zfmk.de
- German Barcode of Life: bolgermany.de
- BioCASe: biocase.zfmk.de/biocase
- GFBio: gfbio.org



## Requirements

#### Must haves:

Occurrences, person names, objects, taxonomic assignments

#### Additional:

Methods, relations, history, measurement, multimedia, identifier

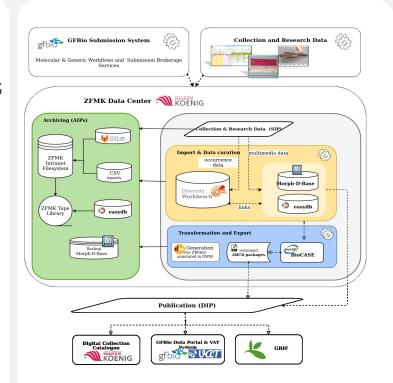
#### Metadata:

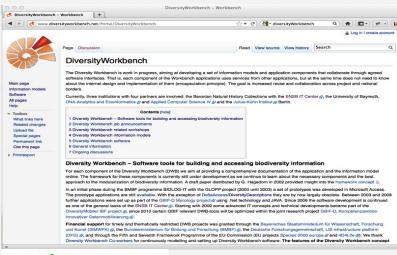
Provenance, data sets, licenses, access rights, moratoria



### **Benefits**

- Easy **sharing** of data with other researchers
- Long term availability of structured data
- Publishing







- Since 2011 at ZFMK
- Central CMS
- Adaptation to different requirements
- Mapping of work flows to data:
  - in the collection
  - in the laboratory
  - in projects
- Data exchange between collections



## Features (important for us)

- Data management via relational database and 170 tables (!)
- Easy expandability
- Integrated versioning and management of data history
- Flexible quality assurance mechanisms, search algorithms
- Integrated upload and download functions
- Integration of generic services (standard thesauri, gazetteers, GIS)
- Transactions

### Numbers


- 1,165,481 Collection Specimens
- 1,020,653 Organisms
- 1,169,303 Identifications
  - 220,203 Analyses
- 4,583,828 Parameter

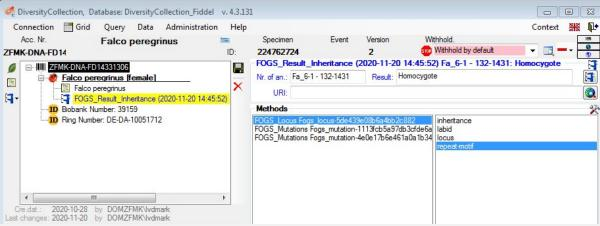
- Nearly all features of Div. Coll. in use
- Live projects (FOGS, AMMOD, ...)
- Deeply nested data
- Management of
  - Insect drawers,
  - Malaise bottles,
  - Single objects,
  - Barcode sequences,
  - Biobanking
- ... and relations between all



#### Forensic Genetics for Species Protection: Analysis for DNA extraction

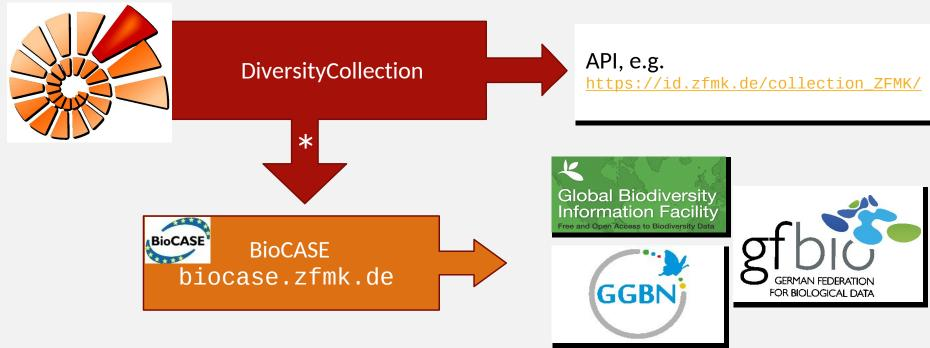
Species	Locus Fa-9	Amp size	Repeat motif		_~~	Scaffold ID  scaffold9_1	NGS Val	Wanderfalken (n=6)									Ante il*	inheritance	Al le le Nr.	
								Haplotype												
								35 C->T	58 A->G	85 C->A	89 C->T	Msat 126	145 A->G	Msat 158	158 DEL	159 DEL	161 T->A	20.00		
								35T		85A	7:	Al9-Ref	145G	Al5-Ref			-	30%		
							Peregrine	-	-	-		Al9-Ref	-	Al5-Ref	-	-	-	4%		
							falcon (n=6)	-	-	-		Al9-Ref	-	Al5-Ref	-	DEL-159-A	-	4%		
			(GATG) G				(n=0)	35T	2	85A	23	10.1		Al5-Ref	12	-	2	28%		
			(GATG) G					35T	-	85A	=:	12.1	-	Al5-Ref	DEL-158-0	<b>*</b> -	-	11%		
Falco pere	Fa-9	369	(GATG) G	9, 5	GCA_0003 scaffold9_1	132-1431	Т	-	A		11.1	-	5	-	1	-	42%	he	11b	
Falco pere	Fa-9	369 (G	(GATG) G	9, 5	GCA_0003	002 scaffold9_1		Т	-	A		12.1	-	5	GAGT	-	-	29%	he	12a
Falco pere	Fa-9	369	GATG	9, 5	GCA_000. scaffold9_1 GCA_000. scaffold9_1	133-1432	Т	G	A	-	8	-	DEL-(GAT	<b>-</b>	-	A	41%	he	8a	
Falco pere			GATG	9, 5				Т	-	A	-	9	-	4.1	GAGT	-	-	29%	he	9c



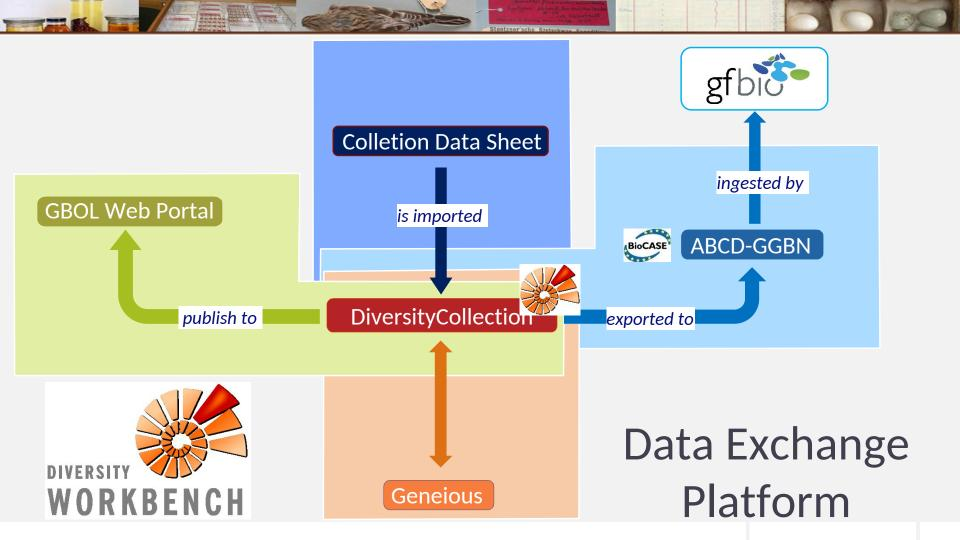




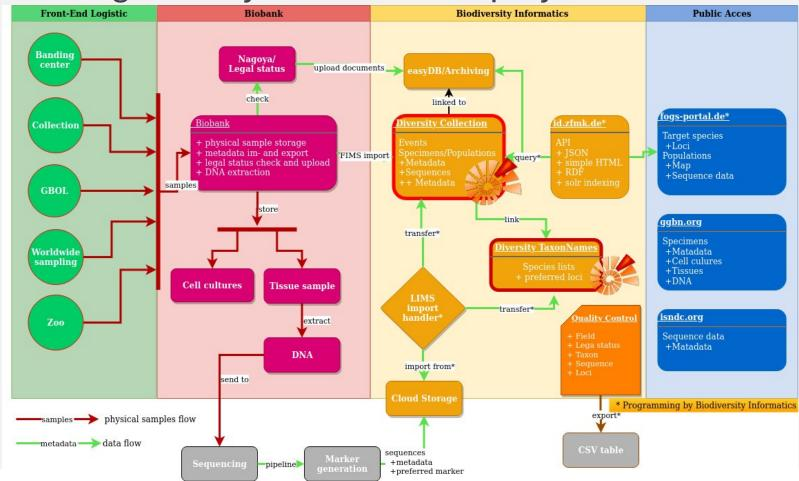
## Collection Data, Dataflow



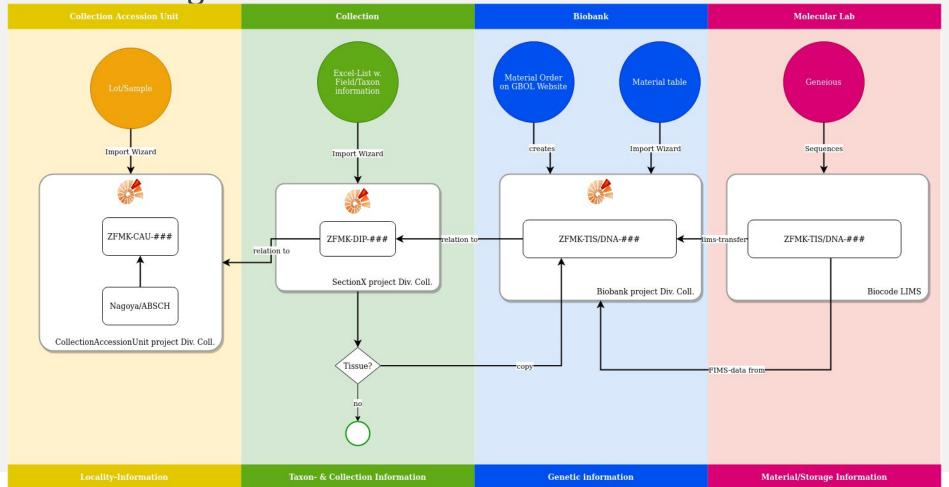
\*



### Data Exchange in Projects: The FOGS project

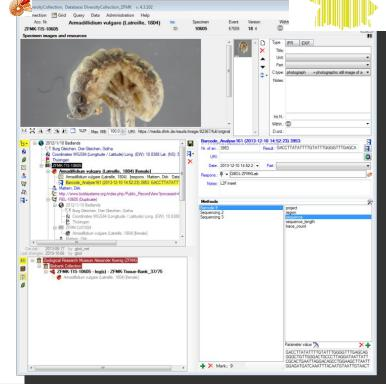


Data Exchange between Collections

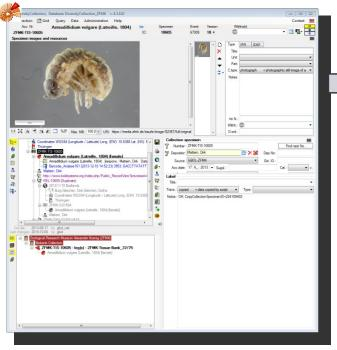




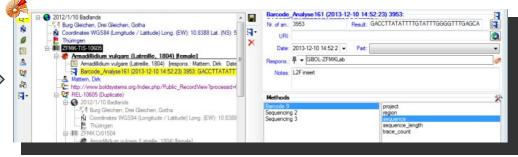
- Involved sections:
  - Biobank (GBOL)
  - Laboratory
  - Morphological Collection



#### Occurrence data



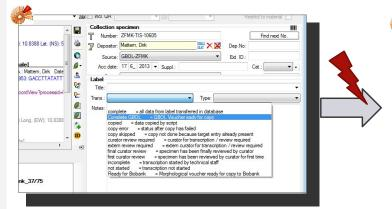
#### Sequences



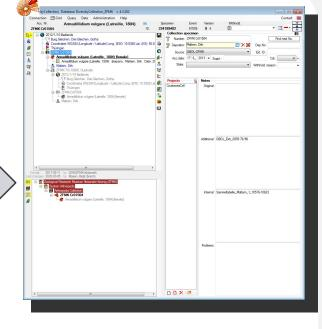
Laboratory

Biobank/GBOL

### **Morpholocial Collection**







Set status: Complete GBOL

New status: copied



MS SQL procedure: Copy\_Specimen\_and\_Set\_Relation

## Data Exchange with Outside World

```
<abcd21:DataSets>
 <abcd21:DataSet>
  <abcd21:DatasetGUID>https://id.zfmk.de/dataset_ZFMK/26790</abcd21:DatasetGUID>
  <abcd21:Units>
   <abcd21:Unit>
    <abcd21:UnitGUID>https://id.zfmk.de/collection ZFMK/10605/496819/67904</abcd21:UnitGUID>
   <abcd21:SourceInstitutionID>ZFMK</abcd21:SourceInstitutionID>
    <abcd21:SourceID>TIS</abcd21:SourceID>
    <abcd21:UnitID>ZFMK-TIS-10605</abcd21:UnitID>
   <abcd21:UnitIDNumeric>10605</abcd21:UnitIDNumeric>
    <abcd21:RecordBasis>MaterialSample</abcd21:RecordBasis>
    <abcd21:KindOfUnit>tissue sample</abcd21:KindOfUnit>
    <abcd21:MultiMediaObjects>
     <abcd21:MultiMediaObject>
      <abcd21:fileURI>https://media.zfmk.de/eaurls/image/82367/full/original/0/ZFMK 10605.tif</abcd21:fileURI>
      <abcd21:createDate>2018-02-02T15:08:04</abcd21:createDate>
     </abcd21:MultiMediaObject>
    </abcd21:MultiMediaObjects>
    <abcd21:Associations>
     <abcd21:UnitAssociation>
      <abcd21:UnitGUID>http://id.zfmk.de/collection ZFMK/224189402</abcd21:UnitGUID>
      <abcd21:SourceInstitutionCode>ZFMK-Collections-v2</abcd21:SourceInstitutionCode>
      <abcd21:SourceName>CrustaceaColl Collection</abcd21:SourceName>
      <abcd21:UnitID>ZFMK Cr01504</abcd21:UnitID>
      <abcd21:AssociationType>tissue sample</abcd21:AssociationType>
      <abcd21:DatasetAccessPoint>https://biocase.zfmk.de/biocase/pywrapper.cgi?dsa=ZFMK-Collections-v2</abcd21:DatasetAccessPoint>
```

BioCASE Provider Software

<?xml version="1.0" encoding="UTF-8"?>



**CETAF Stable Identifier:** 

https://id.zfmk.de/collection\_ZFMK/json/10605/496819





## Vielen Dank!

Das Team

Björn Quast

Birgit Klasen

Didem Cifci

Sandra Meid

Karl-Heinz Klameth

Wiebke Walbaum

All die guten Leute vom zte

Und natürlich das Team vom SNSB IT Zentrum

